

E600 Series 3 ¼" Frame Depth Casement

E600 SERIES CASEMENT

FEATURES

- ♦ Commercial Framing System
 - 3 ¹/₄" main frame
 - 0.094" wall thickness of interior and exterior walls, 0.078" wall thickness elsewhere
- ♦ Thermally Enhanced Design
 - Azon pour and debridge thermal break is ½" wide in all main frame and vent rail extrusions
 - Assembled with heavy duty Monticelli cast aluminum corner keys
 - Mitered and pressure sealed internally with injected silicone through corner key passages. Wrap-around marine glazing
- ♦ Glazing
 - 1" insulated glass
 - ¾" insulated glass (Egress)
- ♦ Hardware
 - Butt hinges, 4-Bar hinges and Euro hinges available on both project-out and project-in windows
 - Heavy-commercial Truth Contour[™] locking system (Crank-out only)
 - Heavy-commercial Truth Contour[™] multipoint lock with push handle (no crank hardware)
 - Low profile cam handle (Push-out and Pull-in only)
 - Pole Operated handle (Push-out and Pull-in only)
 - Custodial lock (Pull-in only)
 - Custodial lock with removable handle (Push-out only)
- ♦ Screen
 - Wicket screet (Push-out only)
 - Extruded aluminum screen frame with BetterVue[™] mesh (Crank-out only)
- ♦ Meets ADA Requirements (ADA Handle Required, Crank-out only)

BENEFITS

- ♦ The capacity to match exterior colors for unique project facades
- ♦ The ability to facilitate large sizes for taller and wider window openings

OPTIONS

- ♦ Available Configurations
 - Project-out and Project-in casement
 - Push-out, Crank-out or Pull-in
 - Wire frame capabilities
 - Muntin Choices
 - Internal or simulated divided lites available
- ♦ Limited Travel Hardware
- ♦ Screen
 - Extruded aluminum screen frame with aluminum wire mesh
 - Extruded aluminum screen frame with sunscreen mesh
 - Extruded aluminum screen frame with stainless steel 0.009" thickness mesh
- ♦ Glazing
 - Multiple Low-E and argon glazing choices
 - Capillary tubes
 - Optional glazing stop to accept 1 %" triple glazing (Energy TG)
 - Wide variety of glazing, tinting and thickness options
- ♦ Panning & Trim Choices
 - Wide variety of panning, receptor and trim available
- ♦ Mulling
 - Wide variety of structural mulls

PERFORMANCE

 Structural & Thermal (test reports or thermal simulations available upon request)

Model	Casement (Project-Out)	Casement (Project-In)
Test Size	36" x 72"	
NAFS Rating	AW-PG100	
Structural Load P.S.F.	105.26	
Air at 50 MPH (cfm/ft²)	<0.10	
Water (No Penetration) P.S.F.	12.11	
U-Value (ranges based on multiple Low-E/Argon combinations)	0.26-0.39	
SHGC (ranges based on multiple Low-E/Argon combinations)	0.11-0.41	

Operating Force: 9 lbf (project-out casement), 14 lbf (project-in casement), 3 lbf (ADA Handle maintain motion), 3 lbf (ADA Handle lock)

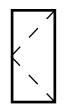
Our products are tested to the standards of and certified by some of the foremost organizations in the fenestration industry.

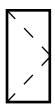










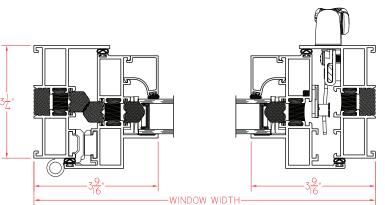


E600 Series 3 ¹/₄" Frame Depth Casement

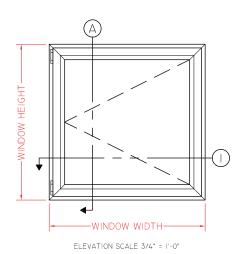
E600 OUTSWING CASEMENT (CRANK OUT)

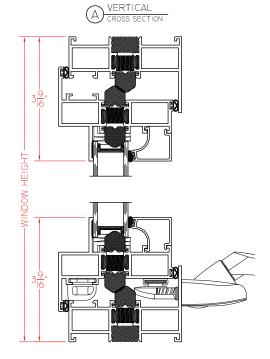
This document contains confidential and proprietary information intended for the private use of Quaker. © 2016 Quaker Window Products Co., INC. All rights reserved.

Quaker reserves the right to change any/all designs without notice. Due to periodic re-certification requirements, result shown may vary.









SCALE 1:2

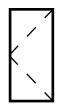
Our products are tested to the standards of and certified by some of the foremost organizations in the fenestration industry.

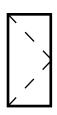








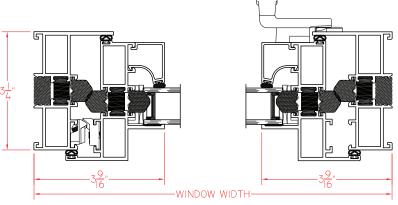




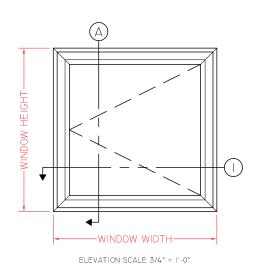
E600 Series 3 ¹/₄" Frame Depth Casement

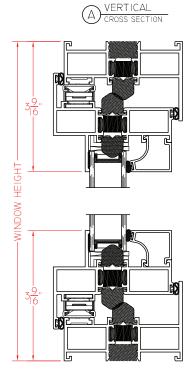
E600 OUTSWING CASEMENT (PUSH OUT)

This document contains confidential and proprietary information intended for the private use of Quaker. © 2016 Quaker Window Products Co., INC. All rights reserved. Quaker reserves the right to change any/all designs without notice. Due to periodic re-certification requirements, result shown may vary.









SCALE 1:2

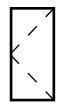
Our products are tested to the standards of and certified by some of the foremost organizations in the fenestration industry.

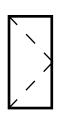








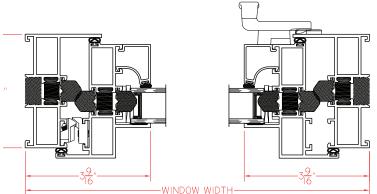




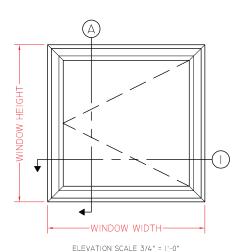
E600 Series 3 ¹/₄" Frame Depth Casement

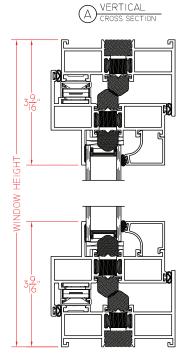
E600 OUTSWING CASEMENT EGRESS (PUSH OUT)

This document contains confidential and proprietary information intended for the private use of Quaker. © 2016 Quaker Window Products Co., INC. All rights reserved. Quaker reserves the right to change any/all designs without notice. Due to periodic re-certification requirements, result shown may vary.









SCALE 1:2

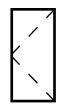
Our products are tested to the standards of and certified by some of the foremost organizations in the fenestration industry.

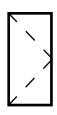












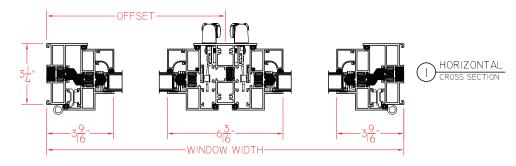
E600 Series 3 ¼" Frame Depth Casement

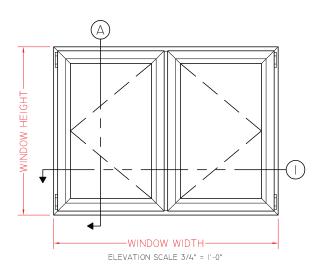
E600 OUTSWING CASEMENT/CASEMENT (CRANK OUT)

This document contains confidential and proprietary information intended for the private use of Quaker.

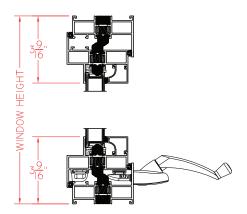
© 2016 Quaker Window Products Co., INC. All rights reserved.

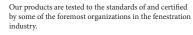
Quaker reserves the right to change any/all designs without notice. Due to periodic re-certification requirements, result shown may vary.











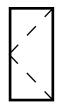
02/2024 - V10

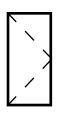












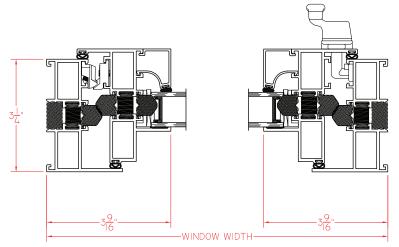
E600 Series 3 ¼" Frame Depth Casement

E600 INSWING CASEMENT

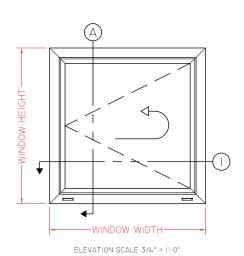
This document contains confidential and proprietary information intended for the private use of Quaker.

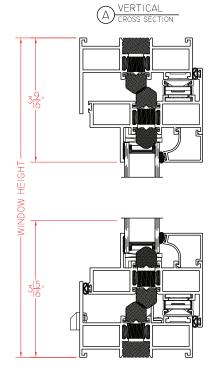
© 2016 Quaker Window Products Co., INC. All rights reserved.

Quaker reserves the right to change any/all designs without notice. Due to periodic re-certification requirements, result shown may vary.









SCALE 1:2

